Turning inserts

~	
ω	
ō	
Ē	
_	

Ideal machining conditionsNormal machining conditions

Unfavourable machining conditions

WN	MG	L	I.C	S	d
06	T3	6.5	9.525	3.97	3.81
06	04	6.5	9.525	4.76	3.81
08	04	8.7	12.7	4.76	5.16

WN** negative insert									H	IC¹ (CVI	D)						НС	C1 (P	VD)		F	łТ	HC ²		HW
	80°			Р	0	0	€3	€ €											{	3 &	3 6	90	8	0		
	∑	Ş	-	M) €	3					(<u> </u>	○ €	3€	€ €	9	€	0		
	ØI.C		<u> </u>	K)((3	83	83						Г				
		ød		N				П				T					0	0	Т			Г			0 8)
	r		1	S				П									(0	0 6	3 &	3 6	}			0 8)
	1			Н				П	Ī	Т		T					П		Т		Ī	Т				
								Т								U	П		Т			Т		U		
	ISO	r	a _p	f	315	YBC152	YBC252	YBC251	YBC352	YBC351	YEMASES	1233	YBD102	YB7315	YBD152	YBD1520	YBG101	YBG102	YBG105	YBG205	YRG202	YNG151	251	YNG151	15 5	
					YB6315	YBC	YBC	YBC	YBC	YBC	Y DIV	7 07	YBD	YB7	YBD	YBD	YBG	YBG	YBG	YBG	YRG	N.	YNT251	YNG.	YD101	
ADF	WNMG080404-ADF	0.4	0.2-2.5	0.05-0.30	•														(•			
ADI	WNMG080408-ADF	0.8	0.5-2.5	0.05-0.40	•														(0			•			
	WNMG080412-ADF	1.2	0.5-2.5	0.05-0.50	•														(
Finishing								_														L				
DF	WNMG060404-DF	0.4	0.15-2.00	0.08-0.25		•	•	•														1				
	WNMG060408-DF	0.8	0.15-2.00	0.1-0.3		•	•	•																		
	WNMG080404-DF	0.4	0.15-2.00	0.08-0.25		•	•	0																		
	WNMG080408-DF	0.8	0.15-2.00	0.1-0.3		•	0	•																	ļ	
Finishing	WNMG080412-DF	1.2	0.2-2.5	0.10-0.35		•	•	0									_					L			ш	
	WNMG060404-SF	0.4	0.05-0.50																			ļ		•		
SF	WNMG060408-SF	0.8	0.05-0.50																			4		•	ļ	
^	WNMG06T304-SF	0.4	0.05-0.50																			4		•	ļ	
	WNMG06T308-SF	0.8	0.05-0.50																			4		•	ļ	
Fig. 1.d. 1.	WNMG080404-SF	0.4	0.05-0.50																			ļ		•		
Finishing	WNMG080408-SF	0.8	0.05-0.50																					•		
	WNMG080412-SF	1.2	0.05-0.50	0.05-0.40																				0		

• Ex stock On demand YBC152F, YBC252F, YBM153F, YBM253F available

HC¹ Coated carbide HT Uncoated cermet HC² Coated cermet HW Uncoated carbide

Tool holder					
DWLNR/L	PWLNR/L	MWLNR/L	S***-PWLNR/L		
Kr: 95°	Kr: 95°	Kr: 95°	Kr: 95°		
	è		0)		
A203	A217	A232	A291		

System code A42 Grade

Grade selection A40

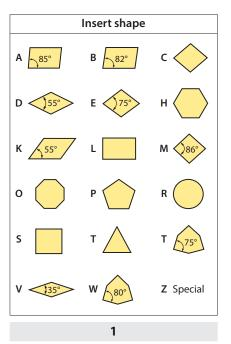
Technical info A447

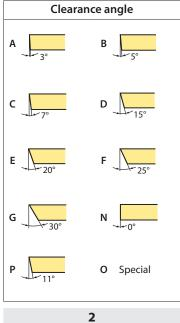
Cutting data A324

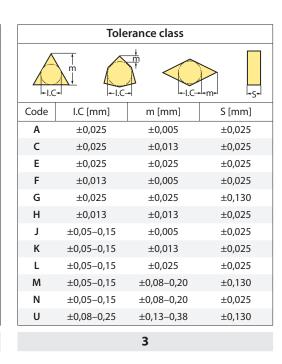


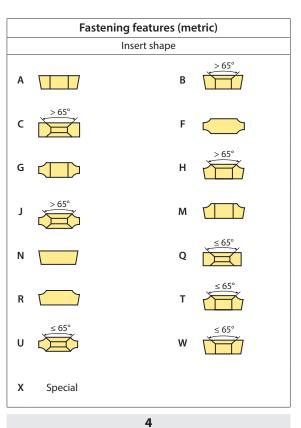
ISO standard

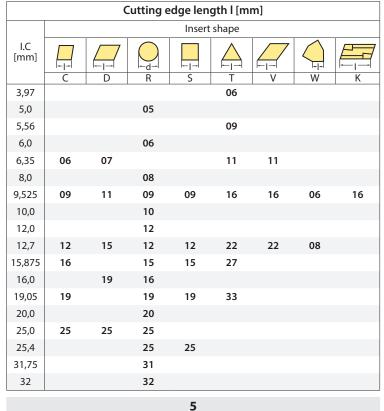
G 22 04 80 (N)





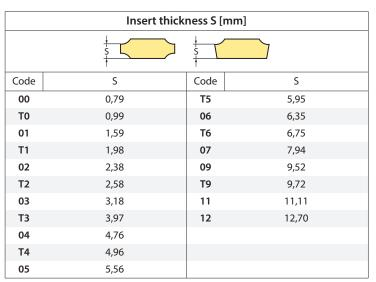






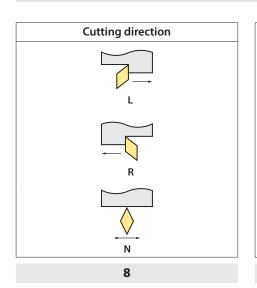


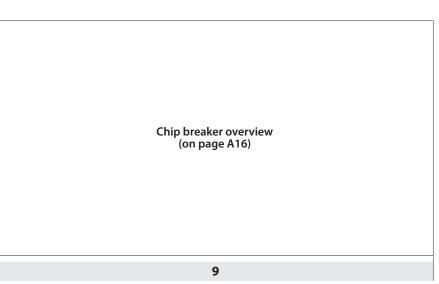




6

Nose radius r [mm]					
	r				
Code	r				
00	-				
02	0,2				
04	0,4				
08	0,8				
12	1,2				
16	1,6				
20	2,0				
24	2,4				
32	3,2				
Χ	Special				
MO	Round inserts				





ANSI standard

4

Inner circle					
Code	[mm]	Pouce			
2	6.35	0.250			
3	9.525	0.375			
4	12.7	0.500			
5	15.875	0.625			
6	19.05	0.750			
8	25.4	1.000			

5

	Insert thickne	ess
Code	[mm]	Pouce
2	3.18	0.125
3	4.76	0.187
4	6.35	0.250
5	7.94	0.313
6	9.52	0.375

	Nose radiu	S
Code	[mm]	Pouce
0	0.2	0.008
1	0.4	0.016
2	0.8	0.031
3	1.2	0.047
4	1.6	0.063
5	2.0	0.079
6	2.4	0.094
	7	



E

Negative inserts

Finishing


















Double sided chip breaker in combination with cermet grades. Geometry with high sharpness for improved chip control and great surface quality. Ideal for machining with small cutting depths and feed rates.

















Double sided chip breaker with good chip control. Suitable for finishing and medium machining of steel and cast iron.

















Ground, double sided chip breaker with good chip control. Wide range of application due to excellent balance of sharpness and cutting edge stability.

EF M S















Double sided chip breaker with sharp cutting edge and large rake angle for finishing of stainless steel.

NF S M











Double sided chip breaker with ground cutting edge and large rake angle for finishing. E-tolerance for high repeatability.

Coated cemented carbide CVD

Grade	ISO	Micro structure	Grade description
YB6315	P10 – 20		CVD coated P10–P20 carbide grade for finishing to medium operation of steel, casting steel and high chrome material. Outstanding performance under high cutting speed and temperature with excellent wear resistance.
YBC152	P10 – 20		CVD coated P10–P20 carbide grade for finishing to medium operation of steel and casting steel. Outstanding performance under higher cutting speed and temperature with excellent wear resistance.
YBC251	P20 - P35		CVD coated P20–P35 carbide grade for medium operation to roughing of steel and casting steel in lower cutting speed.
YBC252	P20 - P35		CVD coated P20–P35 carbide grade for medium operation to roughing of steel and casting steel. Optimal performance of wear resistance and toughness for a wide application field.
YBC351	P20 - P40	The following the	CVD coated P20–P40 carbide grade for roughing operation of steel and casting steel in lower cutting speed.
YBC352	P20 - P40		CVD coated P20–P40 carbide grade for roughing operation of steel and casting steel. Optimal performance of wear resistance and toughness for a wide application field.
YBM153	M10 - M25		CVD coated M10–M25 carbide grade for finishing to medium application in stainless steel. High wear resistance and capability against plastic deformation at higher cutting speed.
YBM253	M15 - M35		CVD coated M15–M35 carbide grade for medium to roughing operation in stainless steel with wide application field. High wear resistance and capability against plasctic deformation at higher cutting speed.



Grade	ISO	Micro structure	Grade description
YBD052	K05 - K15		CVD coated K05–K15 carbide grade for cast iron material, special grey cast iron. Excellent wear resistance in higher cutting speed and dry machining.
YBD102	K05 - K20		CVD coated K05–K20 carbide substrate. Optimized for medium operation of cast iron, special nodular cast iron and hard steel at high cutting speed.
YB7315	K10 - K25		CVD coated K10–K25 carbide substrate. Optimized for medium to roughing operation of cast iron. Improved wear resistance and toughness at high cutting speed.
YBD152	K10 - K25		CVD coated K10–K25 carbide substrate. Optimized for medium to roughing operation of cast iron. Good wear resistance and toughness at higher cutting speed.
YBD152C	K10 - K25		Thick Al2O3 CVD coated K05–K25 carbide substrate. Optimized for medium to roughing operation of cast iron. Higher wear resistance and toughness at higher cutting speed in combination with TC chip breaker.

Coated cemented carbide PVD

Grade	ISO	Micro structure	Grade description
YBG102	S05 - S15		PVD coated S05–S15 carbide substrate for finishing to medium application of super alloy material, stainless steel and aluminum. Good wear resistance in a wide application field.
YBG105	S05 - S20		PVD multilayer coated S05–S20 carbide substrate for finishing to medium application of super alloy material but also stainless steel. Good wear resistance and thermal stability in a wide application field.



Drilling

D

Technical Information

Ε

Index

Coated cemented carbide PVD

Grade	ISO	Micro structure	Grade description
YBG202	P10 - P30 M10 - M25		PVD coated M10–M25/P10–P30 carbide substrate for finishing to medium application of stainless steel and steel (milling). Good wear resistance in a wide application field.
YBG205	P10 - P30 M20 - M40 S15-S25		PVD multilayer coated M20–M40/S15–S25/P10–P30 carbide substrate for finishing to medium application of stainless steel, super alloy and steel (milling). Good wear resistance and thermal stability in a wide application field.
YB9320	P10 - P30 M10 - M25		PVD multilayer coated M10–M25/P10–P30 carbide substrate for finishing to medium application of stainless steel, super alloy and steel (grooving/milling). Optimized coating stability for higher wear resistance and thermal stability in a wide application fi
YBG302	P15 - P30 M25 - M40		PVD coated M25–M40/P15–P30 carbide substrate for medium roughing application of stainless steel and steel (milling). Good wear resistance and toughness.
YBG101	N05 - N20		PVD coated N05–N20 carbide substrate for finishing to medium application in aluminum material. Coating only on the top face, in combination with the aluminum chip breaker, prevents build up edges and gives a smooth cut.

Ceramic

Grade	ISO	Micro structure	Grade description
CA1000	K10 - K25 H10 - H25		Uncoated H10–H25/K10–K25 mixed ceramic grade for finishing to medium operation in hardened steel and nodular cast iron. Good wear resistance and toughness.
CN1000	K05 - K15		Uncoated K05-K15 Si3N4 ceramic grade for finishing to medium operation in grey cast iron. Good wear resistance and thermal stability.



Ceramic

Grade	ISO	Micro structure	Grade description
CN2000	K10 - K30		Uncoated K10–K30 Si3N4 Ceramic grade for medium operation in grey cast iron also with interrupted cut. Good wear resistance, toughness and thermal stability.

Uncoated cemented carbide

Grade	ISO	Micro structure	Grade description
YD101	N05 - N20 K05 - K20		Uncoated N05–N20/K05–K20 carbide substrate for fine to medium application in aluminum and other material.
YD201	N10 - N30 K10 - K30		Uncoated N10–N30/K10–K30 carbide substrate for medium application in aluminum and other material.

CBN

Grade	ISO	Micro structure	Grade description				
YCB111	H01 - H10		Uncoated, brazed H01–H10 CBN grade for fine finishing operation in hardened steel with continuous cut. High wear resistance and productivity at higher cutting speed.				
YCB121	H10 - H25		Uncoated, brazed H10–H25 CBN grade for fine to medium application in hardened steel from continuous to light interrupted cut. Good wear resistance and toughness for universal use.				
YCB131	H20 - H35		Uncoated, brazed H20–H35 CBN grade for fine to medium application in hardened steel with interrupted cut. Good wear resistance and optimized toughness for safe process.				



CBN

Grade	ISO	Micro structure	Uncoated, brazed K10–K25 CBN grade for fine to medium machining of cast iron. Good wear resistance and thermal conductivity.					
YCB211	K10 - K25							
YZB121	H10 - H25	Tre-	Uncoated H10–H25 solid CBN grade for medium application in hardened steel, HSS or bearing steel also in light interrupted cut. Good wear resistance and toughness.					
YZB221	K10 - K25		Uncoated K10–K25 solid CBN grade for medium application in grey cast iron, nodular cast iron and Ni/Cr basic alloy., also in light interrupted cut. Good wear resistance and thermal conductivity.					
YZB231	K20 - K30		Uncoated K20–K30 solid CBN grade for medium to roughing application in grey cast iron and nodular cast iron in interrupted cut. Good wear resistance, toughness and thermal conductivity.					

PCD

Grade	ISO	Micro structure	Grade description
YCD421	N01 - N10		Uncoated, brazed N01–N10 PCD grade for fine finishing operation of aluminum alloys less than 12 % Si, composites, copper/magnesium and other alloys. Medium grain size grade with good wear resistance for a wide application field.

Cermet

Grade	ISO	Micro structure	Grade description
YNG151	P05 – P15		Uncoated P05–P15 cermet grade for fine finishing operation of steel and stainless steel. Good resistance against plastic deformation for good surface finishing.



Grade	ISO	Micro structure	Grade description				
YNG151C	P05 – P15		PVD coated P05–P15 cermet grade for fine finishing operation of steel and stainless steel. Good wear resistance and capability against plastic deformation for good surface roughness.				
YNT251	P10 - P25		Uncoated P10–P25 cermet grade for fine finishing to medium operation of steel and stainless steel. Good wear resistance and toughness. Suitable also in light interrupted cut.				



Application fields of grades - general turning

	ISO	HC ¹ (CVD)	HC ¹	(PVD)	HT	HC ²	Ceramic	HW	CBN	PCD
	P01									
	P10	YB6315 YBC152 YBC152			YNG151	YNG151C	CA1000			
P	P20				- X X		5			
	P30	YBC351								
	P40									
	M01		S			U				
	M10	YBM153	YBG105	YBG205	YNG151	YNG151C				
M	M20	YBM253	YBG	YBG		>				
	M30									
	M40									
	K01						CN1000			
K	K10	YBD102 YBD152 YBD152C YB7315							YCB211	
K	K20	YBD					CN2000	YD201		
	K30								YZB231	
	N01									
N	N10			YBG102				YD101		YCD421
	N20			YBG				YD201		<u> </u>
	N30									
	S01		~~~~	n		51C				
S	S10		YB9320 YBG102	YBG202 YBG202	YNT251	YNG151C				
	S20		YB93	YB						
	S30									
	H01								1111 111111111111111111111111111111111	
н	H10								YCB121) (YCB111	
	H20								YCB1	
	H30								YCB131	
P		Steel	N	Non-ferrou	ıs metals		HC¹ Coated c			
М		Stainless steel	S	Heat-resist			HT Uncoated HC ² Coated c			
K	Cast iron		Hardened materials							

Hardened materials

HW Uncoated carbide

Cast iron